

Run Times and Modes

KTV DRIVE FRONT

| | BLAST | ECONOMY | DAY FLASH | FLASH 1 | FLASH 2 |
|--|------------|-------------|------------|-------------|-------------|
| | 70 LUMENS | 15 LUMENS | 200 LUMENS | 30 LUMENS | 15 LUMENS |
| | 2:00 h:min | 10:00 h:min | 6:30 h:min | 13:15 h:min | 20:00 h:min |

Run Times and Modes

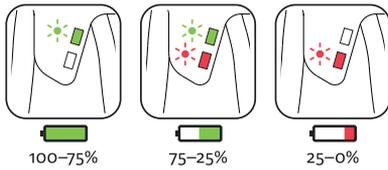
KTV PRO DRIVE REAR

| | BLAST | ECONOMY | DAY FLASH | FLASH 1 | FLASH 2 |
|--|------------|-------------|-------------|------------|-------------|
| | 20 LUMENS | 3 LUMENS | 75 LUMENS | 25 LUMENS | 10 LUMENS |
| | 4:00 h:min | 18:00 h:min | 10:00 h:min | 8:45 h:min | 19:30 h:min |

KTV DRIVE REAR

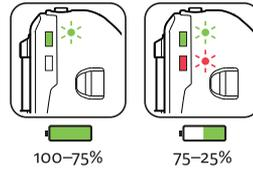
| | BLAST | ECONOMY | FLASH 1 | FLASH 2 | PULSE |
|--|------------|-------------|-------------|-------------|------------|
| | 10 LUMENS | 3 LUMENS | 10 LUMENS | 5 LUMENS | 10 LUMENS |
| | 4:30 h:min | 12:30 h:min | 12:30 h:min | 20:00 h:min | 7:00 h:min |

Battery

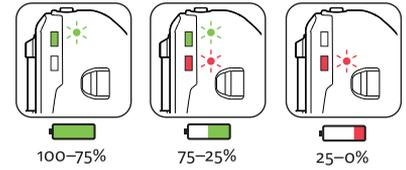


Battery

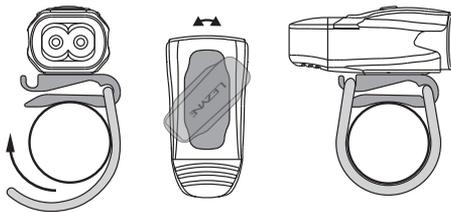
KTV PRO DRIVE REAR



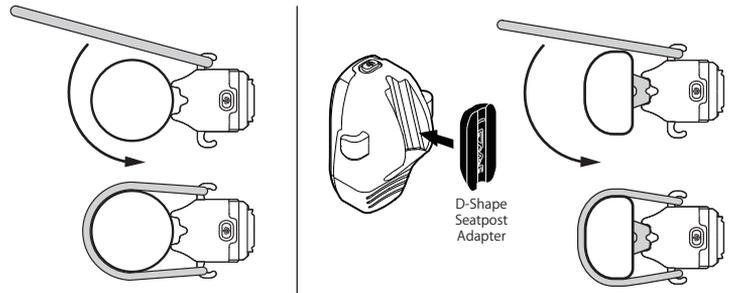
KTV DRIVE REAR



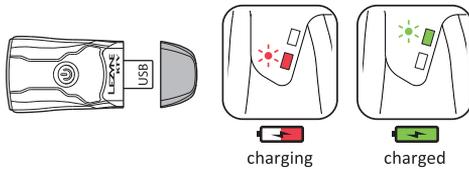
Mounting



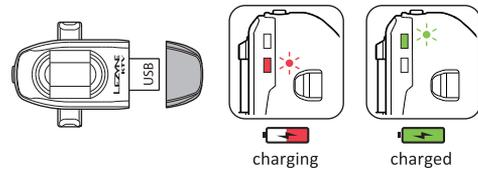
Mounting



Charging



Charging



- Before using your Lezyne LED Light for the first time, fully charge battery.
- Antes de utilizar la luz LED por primera vez, cargue completamente la batería.
- Avant d'utiliser votre lampe LED Lezyne pour la première fois, chargez complètement la batterie.
- Bevor Sie die ihre Lezyne Lampe zum ersten Mal benutzen, sollte Sie diese vollständig laden.
- 最初にLezyne LEDライトを使用する前に、バッテリーをフルに充電してください。

For more info go to: www.lezyne.com/support.php